



Map 1. Bread waste as % of total food waste in a selection of European countries. Percentages marked with an asterisk refer to wasting bread in households.

PROBLEM & POTENTIAL

Other bakery products losses in upstream:









UP TO 40% in production costs and **17% OF UNSOLD BAKERY** revenue **lands into the bin**.

Waste of **EASY-TO-PROCESS** and **STANDARDIZED** raw material!

REBREAD


VALORISING UNSOLD BAKERY
CONSULTING & R&D SERVICES
FOCUS ON LOCAL IMPLEMENTATIONS



By 2040, we envision a world where bread waste is eliminated across the supply chain, leading to a significant decrease in resource consumption, environmental impact, and production costs.

Where sustainable practices are the norm.









OKAY, BUT HOW?

EXTERNAL R&D SERVICE AT SCALE



REBREAD

EXPERTISE IN THE NATURAL FOOD PROCESSES



BREAD: UPGRADED, UPCYCLED

SURPLUS BREAD X FUNGI

=

ALTERNATIVE PROTEIN CrumbsUp

2x protein of an egg comparable to a standard protein bar





EFFICIENT PROCESS



INPUT




















B2B INGREDIENT

- Functional protein
- Umami seasoning





FINISHED PRODUCT

- Partial substitute for flour in fresh or crispy bread
- Healthy snacks (sweet/savoury)



FINISHED PROJECTS IN SPAIN



REBREAD

R&D



SQUID RINGS

sea food alternative

- plant-based version of squid rings prototype
- a fermentation by-product and CrumbsUp as coating combined
- crispy on the outside, soft on the inside, CrumbsUp umami taste



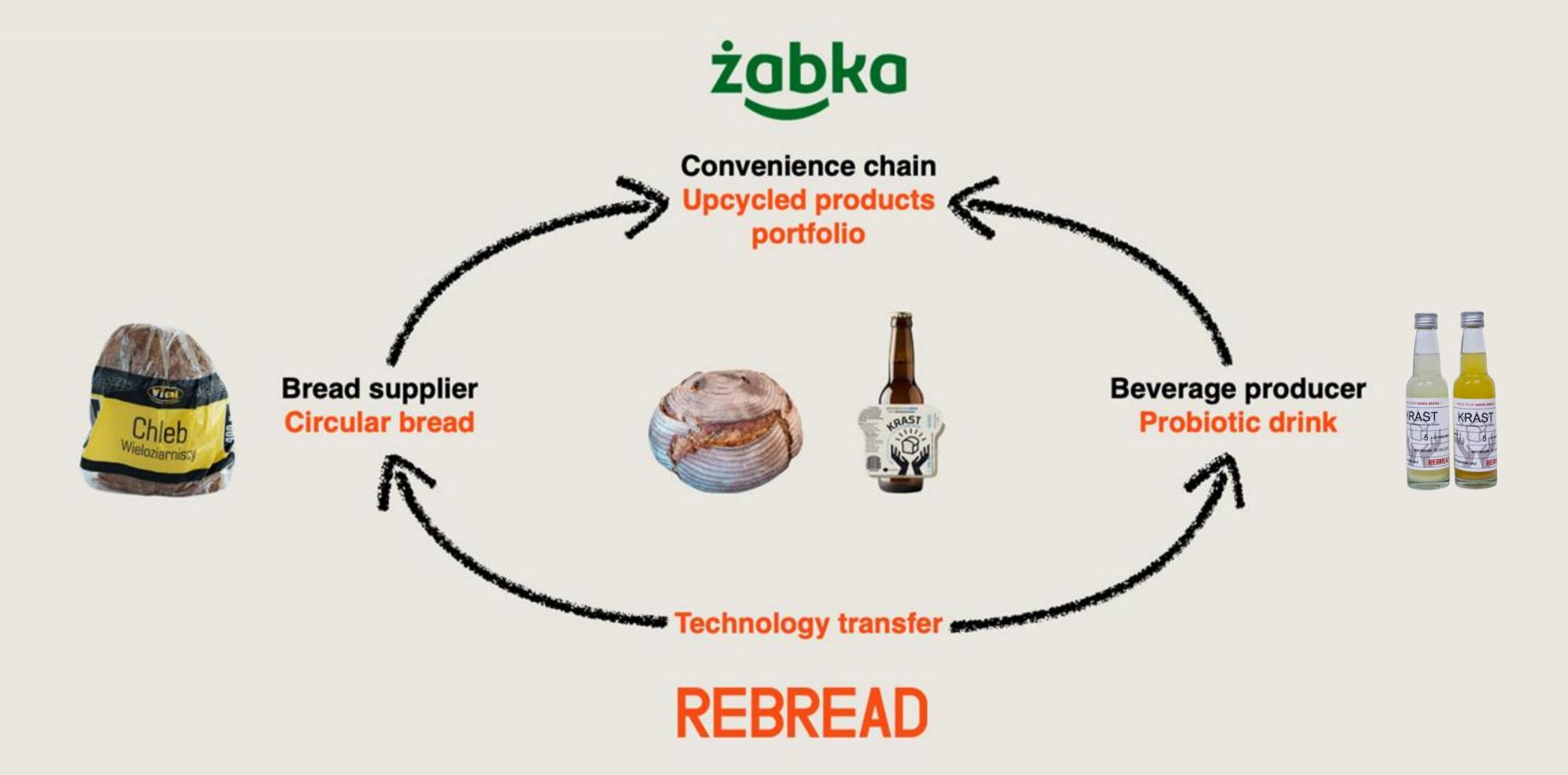




MIKOKIN mycoprotein

- 99.8% surplus bread, 0.2% fungi
- upgraded bread: higher nutritional composition, enhanced texture, taste and aroma
- 10 fungi strains tested, nutritional value & mycotoxins reports, sensory analyses

RETAIL PROJECT IN POLAND



PRODUCT BASED ON CONSUMER NEEDS

Research commissioned by the largest chain of conveniences to resin Poland (nearly 10,000 POS) $-\dot{Z}$ ABKA

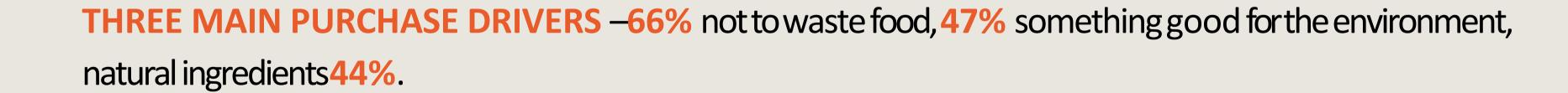




ATTRACTIVENESS OF THE IDEA –81% of respondents evaluate products with Rebread's ingredients positively, and the interestin buying (excluding prices) is at a high level–74%.

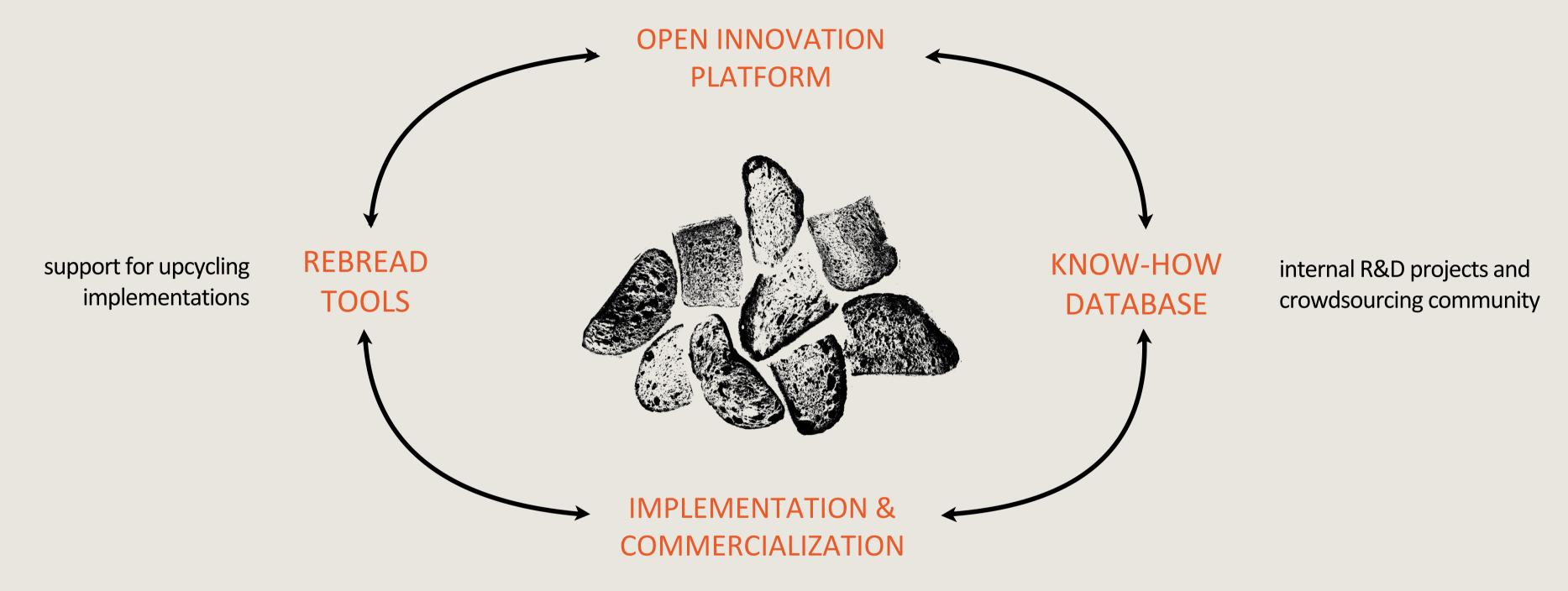


PRICE PERCEPTION -55% of consumers expect products to be priced similarly to standard products.





stimulating the exchange of raw materials



R&D scale-ups & ready to implement products

ecosystem to comprehensively support customers, stand out from the competition and valorise unsold bakery as resource

